

Higher Performance, More Confidence, More impact

# Built to discover more – impact II VIP

The impact II VIP is designed to provide the most efficient ion transmission from atmospheric pressure to high vacuum, with minimized ion loss and reduced maintenance due to the use of dual ion funnel technology.

#### Wide dynamic range at LC speed

With its 50 Gbit/s data sampling, the system offers a dynamic range of >5 orders of magnitude intra-spectral dynamic range at full sensitivity and enables a detailed insight into your samples - from complex mixtures with

different ionizabilities to the detection of trace components in complex matrix samples. Without compromising on sensitivity and resolution, the impact II VIP is a powerful and versatile tool for every workflow.

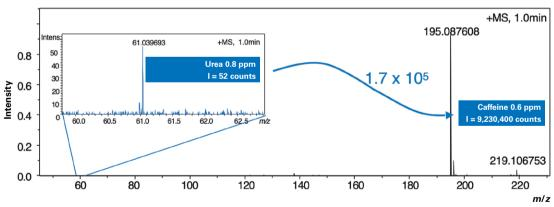


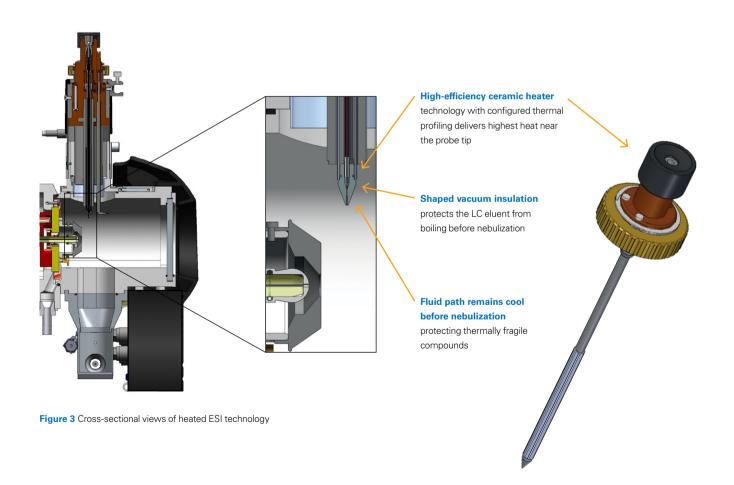
Figure 2 >5 orders of magnitude intra-spectral dynamic range at 1 Hz data acquisition rate. No absence of peaks with low frequency, such as urea in this example.

## System robustness and sample protection

Every stage of sample processing is built to provide complete information about your samples, day in and day out. A layer of vacuum between the ESI probe heater and the HPLC eluent dramatically reduces heat transfer from the ceramic heater to the sample. Active exhaust traps effectively capture nebulized gases, preventing their recirculation. This is achieved through a tailored pressure differen-

tial between the ionization chamber and the system exhaust, greatly enhancing robustness by reducing system contamination. The long lifetime of the MCP detector further contributes to the impact II VIP QTOF's reliability. With no scintillator required, the lifetime of the detector is far longer, reducing operational downtime and maintenance expenses.

# VIP-HESI – Unmatched sensitivity for advanced analytical precision



# Sensitivity, speed, and precision: The metabolomics workhorse

Metabolomics applications demand high precision measurement for the accurate comparison of metabolic profiles across samples. Changes in instrument performance - including signal loss over time - directly compromise the quality of metabolomics data where it matters the most. The impact II VIP is designed to provide high precision measurements that you can count on, with proven stability to maintain high data quality to meet the needs of today's large-scale metabolic research.

Enhancing QC monitoring through RealTimeQC, integrated within TASQ® and MetaboScape® software, involves an initial step of carefully

choosing QC analytes that are either naturally occurring in the samples or intentionally introduced (e.g., internal standards). These selected analytes serve as indicative markers for the broader metabolic profile and are subsequently fully monitored throughout the analysis. Table 1 shows the summary of measurement quality [1] over 300 injections of human urine (NIST SRM 3672) for a series of analytes selected to represent the total metabolic profile. The median %RSD of all feature peak areas determined by TASQ software across all 300 injections was 9.56% without adjustment (e.g., within-batch correction or normalization).

Table 1 Summary of measurement quality over 300 injections of human urine.

ASQ					
ASC	Peak Area [% RSD]	StdDev mass error [ppm]	mSigma (median value of max 1000)		
Butyryl-L-carnitine	7.63	5.12			
Glutamine	3.38	0.625	3.04		
Isoleucine	3.50	0.470	1.17		
Isovalerylcarnintine	9.86	0.486	2.75		
Leucine	2.96	0.496	1.23		
O-Desmethyl-cis-tramadol	7.69	0.490	3.05		
Phenylalanine	4.39	0.442	2.90		
Uric acid	3.67	0.440	8.33		



# Measurement quality over time: RealTimeQC visualization

While the raw data maintained consistent high quality, real-time monitoring proved crucial for evaluating potential deviations. RealTimeQC offers an intuitive visualization tool to inspect both random and systematic variations, unveiling potential trends in data over time and emphasizing measurement outliers.

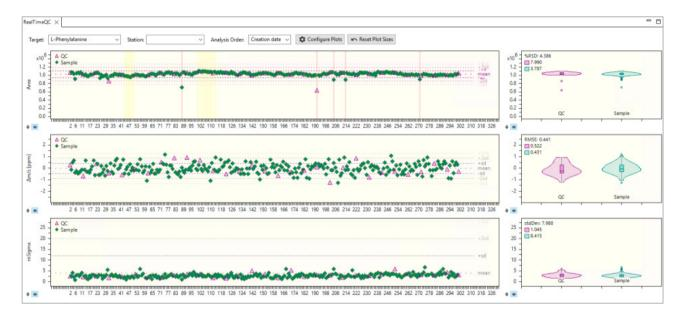


Figure 5 Development of peak area (Top), mass accuracy (middle) and isotopic fidelity (bottom) over 300 injections.

Click on the image for more information

## A complete system, ready to meet critical application needs

- Ultimate sensitivity with VIP-HESI
- Unmatched stability in measurement performance
- No compromise in full sensitivity resolution (FSR)
- Isotopic pattern fidelity, facilitating molecular formula generation
- Bruker's proven reliability for consistent, worry-free operation

[1] Data was acquired using a method adapted from the open platform standard operating procedure: Lewis M, Chekmeneva E, Camuzeaux S, Sands C, Yuen A, David M, et al. An Open Platform for Large Scale LC-MS-Based Metabolomics. ChemRxiv. Cambridge: Cambridge Open Engage; 2022; https://chemrxiv.org/engage/chemrxiv/article-details/61ebd6fa0716a8529e3823dc.


# Providing exceptional sensitivity for targeted quantitation and routine testing


The new impact II VIP QTOF was designed for ultimate performance and provides the highest sensitivity due to the unique dual VIP-HESI ion source. The improved source design, based on a new Vacuum Insulated Probe (VIP) and a Heated ElectroSpray Ionisation (HESI), also offers improved ionization effi-


ciency and reduced fragmentation, increasing sensitivity relative to conventional ion sources. The powerful dual-source system of an Atmospheric Pressure Chemical Ionization (APCI) probe with VIP-HESI dramatically extends analytical power for the most demanding applications.

#### Quantitation of PFAS compounds with highest sensitivity





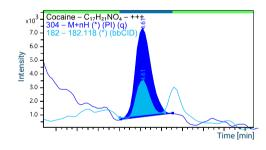




PFOA, PFHxS and PFBS at 1 ng/L concentration in drinking water, RSD <5%. The sensitivity meets all current EU and proposed US EPA regulatory requirements.

#### **Quantitation of Cocaine**



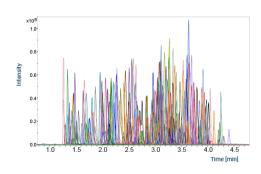


Cocaine in a hair sample at a final concentration of 0.03 ng Cocaine/mg hair.

https://doi.org/10.1016/ j.jchromb.2020.122263)

#### 294 Pesticides in just 5 min run time





Quantitation of 294 pesticides in wheat matrix at 5 min run time. Zoom: EIC overlays of Methamidophos at concentration levels of 1.25, 2.5 and 5 ng/mL.

Click on the image for more information

#### TargetScreener HR: One workflow – all the answers

TargetScreener is the combination of reliable data, powerful software and hardware, and a robust database for truly meaningful results. TargetScreener HR – driven by TASQ – allows data generation from 'vial to report' in seven clicks. Achieving comprehensive screening, both targeted and non-targeted, is essential

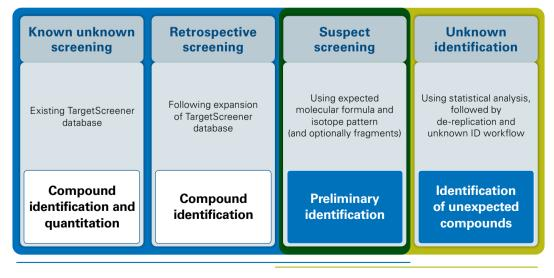
for comprehensive results. This approach minimizes the occurrence of false positives and false negatives, ensuring maximum quality. Additionally, accurate and precise quantitation adheres to strict regulatory guidelines, underlines the robustness of the methodology.



### Full array of identification workflows

Bruker's TASQ and MetaboScape software packages facilitate the processing of both targeted and non-targeted workflows. TASQ supports various screening methods and offers precise quantitation through available calibration curves that were generated after

calibration. MetaboScape employs statistical analysis to uncover unexpected compounds and identifies 'known unknowns' by utilizing public databases and spectral library searches, such as the MetaboBASE® library and NIST 2023.



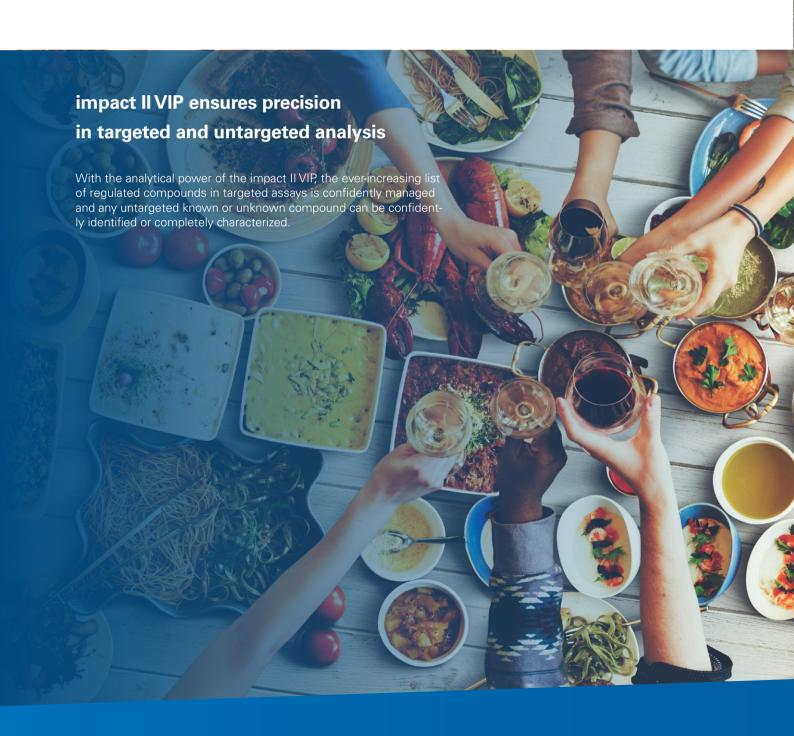
#### **TASQ**

#### **MetaboScape**

# Resolving food quality and food safety analysis challenges

#### **Empowering food quality & safety**

Whether rapid screening raw materials and finished products for food quality or solving food safety contaminant screening challenges, the impact II VIP QTOF delivers, high sensitivity, high data acquisition speeds, and high data quality for absolute confidence in targeted and untargeted method workflows.



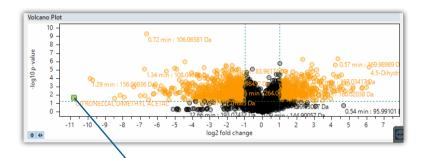
### In-depth food quality:

### Differentiate between 1) Affordable Pomodoro and 2) Premium Pomodoro

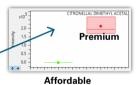
The aroma of tomatoes is influenced by various compounds. Higher-quality tomatoes may have a more complex and intense aroma. Gas chromatography-mass spectrometry (GC-MS) can be used to analyze volatile compounds contributing to the aroma. For this task, a target list of volatile compounds was provided for the differentiation between two

affordable and premium Pomodoro products. The analysis was made via a head-space analysis with GC-APCI on the plus impact II VIP QTOF. Data evaluation comprised a spectral library search, followed by structure identification using SmartFormula and Compound-Crawler included in MetaboScape software.

#### 1. t-Test/ANOVA Result Table and Volcano Plot



Intensity of the the selected feature in the Intensity Plot



2. Selection of the interested feature in the Volcano Plot

<u></u> *Fe	ature Table	e											
							▼ <filter rules<="" th=""><th colspan="2">m/z meas.</th><th colspan="2">v + ×</th></filter>		m/z meas.		v + ×		
	RT [	m/z meas.	M meas.	lons	MS/MS	Name	Molecular For	Δm/z [mDa]	Δm/z [ppm]	mSigma	MS/MS score	Annotations	AQ
93	1.26	201.18522	200.17794	÷ ¤	dlate	CITRONELLAL	C <sub>12</sub> H <sub>24</sub> O <sub>2</sub>	0.313	1.556	3.3	1000.0	MF SF	M
94	1.27	162.05512	161.04785	± ¤			C <sub>9</sub> H <sub>7</sub> NO <sub>2</sub>	0.168	1.037	00		SF	8
95	1.27	157.47827	156.47100	+ m									
96	1.27	157.23167	156.22439	± m									
97	1.27	109.18492	108.17764	± =									
98	1.27	80.12430	79.11703	+ m									
99	1.27	194.11785	193.11058	+ =			C <sub>11</sub> H <sub>15</sub> NO <sub>2</sub>	0.300	1.543	00		<u>\$50</u>	
<													

#### 3. Unknown ID workflow: SmartFormula -> CompoundCrawler -> MetFrag -> ID

Figure 6 View from the MetaboScape software. Initially, a t-Test/ANOVA Result Table and Volcano Plot were created (Step 1). Upon closer examination of the Volcano Plot (Step 2), a compound was identified that is not included in the target list (TL). This discrepancy became more evident in the Intensity Plot. After completing the unknown ID workflow (Step 3), Citronellal dimethyl acetal was identified. This aroma compound was absent in the Affordable Pomodoro sample.

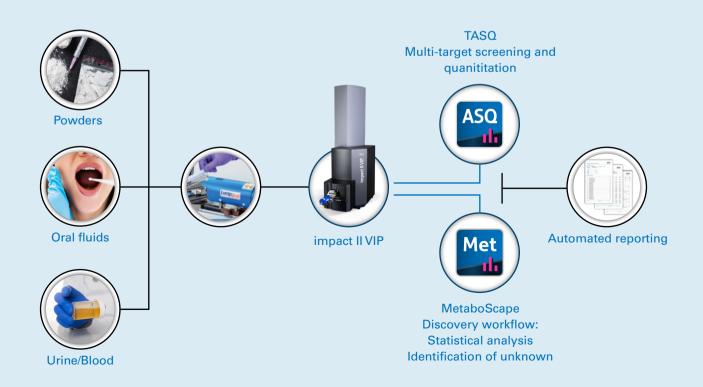
# Comprehensive forensic toxicology and seized drug analysis

Thorough forensic toxicology analysis with maximum confidence is routine with the impact II VIP QTOF. Accurate mass measurement of diagnostic ions, including the molecular ion, adducts, isotopes as well as

broadband CID (bbCID) fragment ions provides full characterization of knowns and unknown toxins and significantly reduces drug screening false-positive findings, even in complex matrices such as post-mortem samples.



SAMPLES DART ACQUISITION SOFTWARE REPORT



### **Analysis of forensic paper samples using DART-HRMS**

DART-HRMS is a profiling solution including plastics, seized drugs as well as for QC of raw ingredients and materials. In this example paper samples [2] found at routine controls in prisons are screened for synthetic cannabinoids and other drugs of abuse with DART-HRMS. Substances are usually either sprayed onto the paper or it was completely soaked with drug solution and dried.

The analysis time per sample is low, which enables a high sample throughput.

Samples were analyzed with DDA MS/MS and compounds were identified using library search.

- NIST DART-MS Forensics Database (2021)
- Maurer, Meyer, Helfer, Weber: LC-HR-MS/MS Library of Drugs, Poisons, and Their Metabolites
- NIST/EPA/NIH Mass Spectral Library 2023
- other libraries in different standard formats



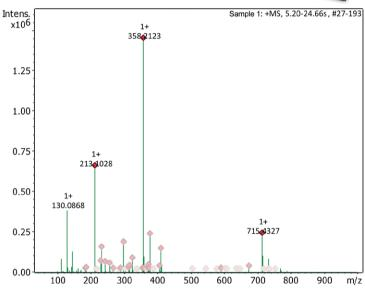


Figure 7. MS chromatogram of paper sample extracted with Methanol.

TargetScreener method was used for confirmation.

[2] Samples kindly provided by the Institute of Forensic Medicine of the University of Freiburg, Germany

#### Identification of MDMB-4en-PINACA and 5-Fluoro-MDMB-PICA

MDMB-4en-PINACA and 5-Fluoro-MDMB-PICA are indazole-based synthetic cannabinoids that have been sold as a designer drugs.

DART Forensics Report

Supplied Ding, Service D

# Cover the full spectrum of analytes

**GC-APCI II** 



GC-APCI II source with unique flexible, heated transfer line and calibrant delivery enables GC coupling to any Bruker timsTOF or QTOF, or FTMS system.

**APPI II** 



Atmospheric Pressure Photo Ionization is used for less polar or non-polar molecules that can not be ionized in either ESI or APCI.

CaptiveSpray 2



The CaptiveSpray 2 is the proteomics ion source that brings your MS to the next performance level, with operation as easy as performing electrospray but at nano-flow ranges.

## **Further reading**



AppNote LCMS 207: Quantitation of PFAS in water by LC-HR-QTOF MS/MS



AppNote TN 56: A new paradigm in forensic analysis



AppNote AMS 009: Microplastic analysis and additive screening using thermal desorption/pyrolysis DART-MS



AppNote LCMS 211: Real-time and post-acquisition quality control (QC) in MetaboScape



AppNote AMS 007: Fast food fraud testing of truffle



Brochure: TargetScreener: One workflow - all the answers



 Read about Bruker's commitment to a sustainable future

For Research Use Only. Not for use in clinical diagnostic procedures.

**Bruker Switzerland AG** 

Fällanden · Switzerland Phone +41 44 825 91 11 **Bruker Scientific LLC** 

Billerica, MA · USA Phone +1 (978) 663-3660

marketing.bams.emea@bruker.com - www.bruker.com

Learn more about the product on our website:

